



# BLENDED 3:50% MGTS IBOSS 2 / 50% MGTS IBOSS 4

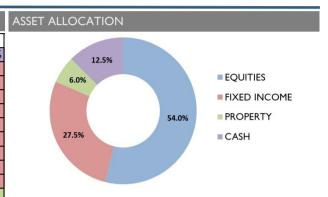
May 2022

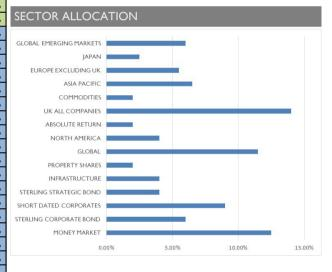
#### **FUND DETAILS**

IMPORTANT INFORMATION				
IBOSS Risk Level	3			
Current Holdings	45			
Passive Holdings	12 (27%)			
Minimum Investment	£100			
OCF (Ongoing Charges Figure)	0.95%			
Transaction Cost	0.13%			
Benchmark	50% IA 20%-60% Shares / 50% IA 40%-85% Shares			

# TARGET ALLOCATION

TARGET ALLOCATION		
FUND ALLOCATION		
IA SECTORS	FUND	%
MONEY MARKET	Money Market / Cash Holdings	12.5%
STERLING STRATEGIC BOND	Janus Henderson Strategic Bond	4.0%
	Rathbone Ethical Bond	3.0%
	L&G Short Dated Sterling Corporate Bond Index	3.5%
STERLING CORPORATE	M&G Short Dated Corporate Bond	2.5%
BOND	TwentyFour Corporate Bond	3.0%
	Vanguard UK Short-Term Investment Grade Bond Index	3.0%
GLOBAL BONDS	Vanguard Global Bond Index Hedged	2.5%
	Vanguard Global Short-Term Bond Index Hedged	4.0%
	Royal London International Government Bond	2.0%
INFRASTRUCTURE	Lazard Global Listed Infrastructure Equity	2.0%
	L&G Global Infrastructure Index	2.0%
PROPERTY	L&G Global Real Estate Dividend Index	2.0%
SPECIALIST	Ninety One Global Gold	1.0%
	IPM Natural Resources	1.0%
ABSOLUTE RETURN	JPM Global Macro Opportunities	2.0%
, , , , , , , , , , , , , , , , , , , ,	LF Ruffer Diversified Return	2.0%
GLOBAL	Rathbone Global Opportunities	3.0%
	Vanguard Global Small-Cap Index	0.5%
	Schroder Global Recovery	2.0%
GLOBAL EQUITY INCOME	Fidelity Global Dividend	2.0%
2202/12 2 2 2 3 7 7 11 12 2 7 12	Guinness Global Equity Income	2.0%
	L&G US Index Trust	2.0%
NORTH AMERICA	M&G North American Value	2.0%
	Man GLG UK Income	2.0%
	Polar Capital UK Value Opportunities	2.5%
	Slater Growth	3.5%
UK ALL COMPANIES	SVM UK Growth	2.0%
	Artemis UK Select	2.0%
	Janus Henderson UK Responsible Income	2.0%
EUROPE EXCLUDING UK	Comgest Growth Europe ex UK	1.5%
EUROPE EXCLUDING UK	HSBC European Index	1.5%
	Janus Henderson European Focus	1.5%
	IFSL Marlborough European Special Situations	1.0%
	Fidelity Asia	2.0%
ACIA DACIFIC EVO IADANI		
ASIA PACIFIC EXC JAPAN	Fidelity Asia Pacific Opportunities	2.0%
	L&G Pacific Index Trust	2.5%
	iShares Japan Equity Index (UK)	1.0%
JAPAN	Fidelity Japan	0.5%
	JPM Japan	1.0%
	L&G Global Emerging Markets Index	1.5%
GLOBAL EMERGING MARKETS	BlackRock Emerging Markets	1.5%
	Stewart Investors Global Emerging Markets Sustainability	
CHINA / GREATER CHINA	Baillie Gifford Emerging Markets Growth	1.0%
	FSSA Greater China Growth	0.5%





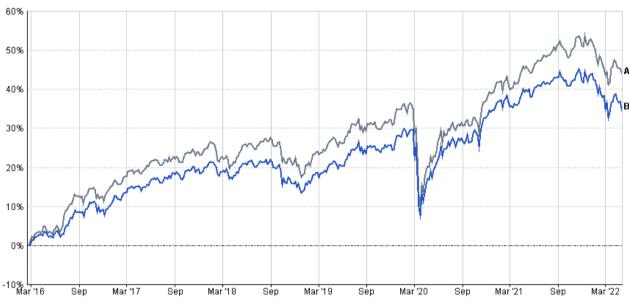
The value of an investment and the income from it can fall as well as rise and investors may get back less than they invested. Risk factors should be taken into account and understood including (but not limited to) currency movements, market risk, liquidity risk, concentration risk, lack of certainty risk, inflation risk, performance risk, local market risk and credit risk. Investors should ensure that they have read and understood the Non UCITS Retail Scheme Key Investor Information Document and Supplementary Information Document, which contain important information. A copy of these documents will be available on the website or on request from Margetts Fund Management from launch. This communication does not purport to be all-inclusive or contain all of the information which a proposed investor may require in order to make a decision as to whether to invest in the Fund. Nothing in this document constitutes a recommendation suitable or appropriate to a recipient's individual circumstances or otherwise constitutes a personal recommendation. Care has been taken to ensure that the information is correct but IBOSS Asset Management neither warrants, represents nor guarantees the contents of the information, nor does it accept any responsibility for errors, inaccuracies, omissions or any inconsistencies herein. This document has been issued by IBOSS Asset Management Limited which is authorised and regulated by the Financial Conduct Authority. Financial Services Register Number 697866.

# **MGTS IBOSS BLENDED 3**

#### FUND PERFORMANCE (to 30/04/2022)

	Cumulative Performance (to 30/04/2022)				Discrete Annual Performance					
	l Year	2 Year	3 Year	5 Year	Since Launch	2017	2018	2019	2020	2021
MGTS IBOSS BLENDED 3	-2.81%	14.22%	11.64%	18.41%	35.92%	8.62%	-5.29%	12.28%	6.00%	5.97%
IA Benchmark	-0.66%	17.84%	13.33%	21.58%	44.67%	8.56%	-5.60%	13.80%	4.42%	9.06%

## START OF DATA PERFORMANCE LINE CHART (22/02/2016 - 30/04/2022)



 A - Composite Benchmark 3" 01703/2222
B - MGTS - IBOSS 3 R TR in GB [35.92%] Composite Benchmark 3\* 01/05/2022 TR in GB [44.67%]

#### 5 YEAR RATIO TABLE (to 30/04/2022)

	Fund	Benchmark
Alpha a measure of the fund's over- or under- performance by comparison to its benchmark	0.06	0.00
Beta a statistical estimate of the fund's volatility by comparison to that of its benchmark		1.00
Sharpe the higher the Sharpe Ratio the better the relationship between the fund's risk and its return	0.20	0.23
Downside Risk represents an estimate on the potential loss on any investment		9.52
Volatility how widely a range of returns varied from the fund's average return over a particular period		8.63
Max Loss represents the worst running return over the period		-14.15
Max DD represents the worst possible return over the period		-14.15
Downside Capture represents the manager's performance in down-markets		100.00

# ADDITIONAL INFORMATION

## THIRD PARTY RISK PROFILES

N/A

## DEPOSITARY

The MGTS IBOSS OEIC sub-fund assets are held by the depositary, Bank of New York Mellon Ltd, which is one of the biggest trustee / depositary and custodians in the world. The assets held by Bank of New York Mellon Ltd are ring fenced as a separate legal entity, with the exception of some cash which is held on deposit with the Bank of New York Mellon Ltd.

MGTS IBOSS Figures are calculated on a Total Return basis with all income reinvested, assuming income is taxed at basic rates of income tax. Past performance is no guarantee of future performance.

The value of an investment and the income from it can fall as well as rise and investors may get back less than they invested. Risk factors should be taken into account and understood including (but not limited to) currency movements, market risk, liquidity risk, concentration risk, lack of certainty risk, inflation risk, performance risk, local market risk and credit risk. Investors should ensure that they have read and understood the Non UCITS Retail Scheme Key Investor Information Document and Supplementary Information Document, which contain important information. A copy of these documents will be available on the website or on request from Margetts Fund Management from launch. This communication does not purport to be all-inclusive or contain all of the information which a proposed investor may require in order to make a decision as to whether to invest in the Fund. Nothing in this document constitutes a recommendation suitable or appropriate to a recipient's individual circumstances or otherwise constitutes a personal recommendation. Data is provided by FE Analytics. Care has been taken to ensure that the information is correct but FE neither warrants, represents nor guarantees the contents of the information, nor does it accept any responsibility for errors, inaccuracies, omissions or any inconsistencies herein. FE data should only be given to retail clients if the IFA firm has the relevant licence with FE. This document has been issued by IBOSS Asset Management Limited which is authorised and regulated by the Financial Conduct Authority. Financial Services Register Number 697866.



## **FUND DETAILS**

## KEY PEOPLE



Chris Metcalfe IMC

Investment Director

Chris has earned a reputation for building and maintaining successful model portfolios and running a close team to ensure they maintain their professional high standards of delivering an exceptional service and well researched portfolios with a consistent good track record.



**Chris Rush IMC** 

Investment Manager

Chris provides critique through quantitative analysis, research and one to one manager meetings, leading to specific fund recommendations. His hands on experience and technical knowledge are intrinsic components to the decision making process.



## Michael Heapy IMC

Senior Investment Analyst

Michael assists with the analysis of the funds and the provision of relevant data. Michael holds an IMC and the CFA UK Certificate in ESG Investing. He has also passed the II0 exam which awards him the certificate in discretionary investment management.



## Rebecca Anscombe

Head of Systems

Rebecca creates, coordinates and implements the development of internal systems and processes within the Investment Team. Having passed R01 and R02, Rebecca has also completed IMC unit I and is now studying part 2 of the certificate.



Jack Roberts IMC

Investment Analyst Support lack's core responsibilities include portfolio

performance reporting, as well as fund and competitor comparison analysis. Jack is IMC qualified.

## PLATFORM AVAILABILTY



































WEALTHTIME®



#### THIRD PARTY RATINGS



# **CONTACT INFORMATION**

**IBOSS Asset Management** 2 Sceptre House Hornbeam Square North Harrogate North Yorkshire HG2 8PB

**Business Development Team** Tracey Atkin: 07719 327524 **Kevin Morrison**: 07891 814345 Tanya Strand: 07902 307277 Dawid Lesniowski: 07907 574921

Email: enquiries@ibossltd.co.uk Phone: 01423 878840

Website: www.ibossam.com

The value of an investment and the income from it can fall as well as rise and investors may get back less than they invested. Risk factors should be taken into account and understood including (but not limited to) currency movements, market risk, liquidity risk, concentration risk, lack of certainty risk, inflation risk, performance risk, local market risk and credit risk. Investors should ensure that they have read and understood the Non UCITS Retail Scheme Key Investor Information Document and Supplementary Information Document, which contain important information. A copy of these documents will be available on the website or on request from Margetts Fund Management from launch. This communication does not purport to be all-inclusive or contain all of the information which a proposed investor may require in order to make a decision as to whether to invest in the Fund. Nothing in this document constitutes a recommendation suitable or appropriate to a recipient's individual circumstances or otherwise constitutes a personal recommendation. Care has been taken to ensure that the information is correct but IBOSS Asset Management neither warrants, represents nor guarantees the contents of the information, nor does it accept any responsibility for errors, inaccuracies, omissions or any inconsistencies herein. This document has been issued by IBOSS Asset Management Limited which is authorised and regulated by the Financial Conduct Authority. Financial Services Register Number 697866.

IBOSS Asset Management IAM 118.5.22