



BLENDED 3:50% MGTS IBOSS 2 / 50% MGTS IBOSS 4

November 2022

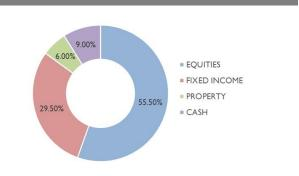
FUND DETAILS

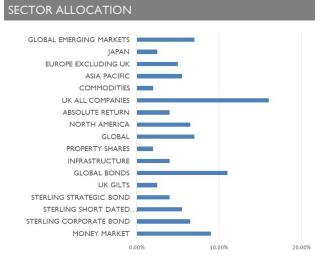
IMPORTANT INFORMATION				
IBOSS Risk Level	3			
Current Holdings	45			
Passive Holdings	12 (27.5%)			
Minimum Investment	£100			
OCF (Ongoing Charges Figure)	0.97%			
Transaction Cost	0.13%			
Benchmark	50% IA 20%-60% Shares / 50% IA 40%-85% Shares			

TARGET ALLOCATION

FUND ALLOCATION				
IA SECTOR	FUND	%		
MONEY MARKET	Money Market / Cash Holdings	9.00%		
STERLING CORPORATE	L&G Short Dated Sterling Corporate Bond Index	2.00%		
BOND	M&G Short Dated Corporate Bond	3.50%		
	Rathbone Ethical Bond	3.50%		
	TwentyFour Corporate Bond	3.00%		
STERLING STRAT BOND	Janus Henderson Strategic Bond	4.00%		
UK GILTS	Royal London UK Government Bond	2.50%		
GLOBAL GOV BONDS	Royal London International Government Bond	2.00%		
GLOBAL BONDS	Vanguard Global Short-Term Bond Index Hedged	3.00%		
	Vanguard Global Bond Index Hedged	2.50%		
USD GOV BOND	Vanguard US Government Bond Index Hedged	3.50%		
INFRASTRUCTURE	M&G Global Listed Infrastructure	2.00%		
	L&G Global Infrastructure Index	2.00%		
PROPERTY	L&G Global Real Estate Dividend Index	2.00%		
SPECIALIST	Ninety One Global Gold	1.00%		
	JPM Natural Resources	1.00%		
ABSOLUTE RETURN	LF Ruffer Diversified Return	4.00%		
UK ALL COMPANIES	Polar Capital UK Value Opportunities	2.50%		
	Slater Growth	3.50%		
	Janus Henderson UK Responsible Income	2.00%		
	L&G UK 100 Index Trust	3.50%		
	Artemis UK Select	2.50%		
UK EQUITY INCOME	Man GLG UK Income	2.00%		
EUROPE EXCLUDING UK	Comgest Growth Europe ex UK	1.50%		
	HSBC European Index	1.00%		
	IFSL Marlborough European Special Situations	1.00%		
	Janus Henderson European Focus	1.50%		
ASIA PACIFIC EX JAPAN	Fidelity Asia	1.50%		
•	Fidelity Asia Pacific Opportunities	2.00%		
	L&G Pacific Index Trust	2.00%		
IAPAN	iShares Japan Equity Index (UK)	1.00%		
	Fidelity Japan	0.50%		
	JPM Japan Hedged	1.00%		
CHINA/GREATER CHINA	FSSA Greater China Growth	1.00%		
	Baillie Gifford China	0.50%		
GLOBAL EMERGING MAR-	BlackRock Emerging Markets	1.50%		
KETS	Baillie Gifford Emerging Markets Growth	1.00%		
	L&G Global Emerging Markets Index	1.50%		
SPECIALIST	Stewart Investors Global Emerging Markets Sustainability	1.00%		
INDIA / INDIAN SUBCONTINENT	Stewart Investors Indian Subcontinent Sustainability	0.50%		
NORTH AMERICA	L&G US Index Trust	3.50%		
	M&G North American Value	3.00%		
GLOBAL	Fidelity Global Dividend	2.00%		
	Rathbone Global Opportunities	3.00%		
GLOBAL EQUITY INCOME	Guinness Global Equity Income	2.00%		

ASSET ALLOCATION





The value of an investment and the income from it can fall as well as rise and investors may get back less than they invested. Risk factors should be taken into account and understood including (but not limited to) currency movements, market risk, liquidity risk, concentration risk, lack of certainty risk, inflation risk, performance risk, local market risk and credit risk. Investors should ensure that they have read and understood the Non UCITS Retail Scheme Key Investor Information Document and Supplementary Information Document, which contain important information. A copy of these documents will be available on the website or on request from Margetts Fund Management from launch. This communication does not purport to be all-inclusive or contain all of the information which a proposed investor may require in order to make a decision as to whether to invest in the Fund. Nothing in this document constitutes a recommendation suitable or appropriate to a recipient's individual circumstances or otherwise constitutes a personal recommendation. Care has been taken to ensure that the information is correct but IBOSS Asset Management neither warrants, represents nor guarantees the contents of the information, nor does it accept any responsibility for errors, inaccuracies, omissions or any inconsistencies herein. This document has been issued by IBOSS Asset Management Limited which is authorised and regulated by the Financial Conduct Authority. Financial Services Register Number 697866.

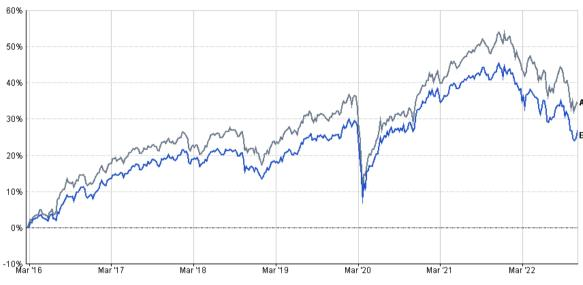
IBOSS Asset Management MGTS IBOSS BLENDED 3

November 2022

FUND PERFORMANCE (to 31/10/2022)

	Cumulative Performance (to 31/10/2022)			Discrete Annual Performance						
	l Year	2 Year	3 Year	5 Year	Since Launch	2017	2018	2019	2020	2021
MGTS IBOSS BLENDED 3	-11.80%	-0.01%	0.87%	5.39%	25.73%	8.62%	-5.29%	12.28%	6.00%	5.97%
IA Benchmark	-10.48%	4.66%	3.37%	8.90%	34.85%	8.56%	-5.60%	13.80%	4.42%	9.06%

START OF DATA PERFORMANCE LINE CHART (22/02/2016 - 31/10/2022)



A - Composite Benchmark 3* 01/11/2022 TR in GB [34.85%]
 B - MGTS - IBOSS 3 R TR in GB [25.73%]

5 YEAR RATIO TABLE (to 31/10/2022)

	Fund	Benchmark
Alpha a measure of the fund's over- or under- performance by comparison to its benchmark	-0.42	0.00
Beta a statistical estimate of the fund's volatility by comparison to that of its benchmark	0.83	1.00
Sharpe the higher the Sharpe Ratio the better the relationship between the fund's risk and its return	0.00	0.00
Downside Risk represents an estimate on the potential loss on any investment		10.18
Volatility how widely a range of returns varied from the fund's average return over a particular period	7.79	9.19
Max Loss represents the worst running return over the period	-11.62	-14.15
Max DD represents the worst possible return over the period		-14.15
Downside Capture represents the manager's performance in down-markets	88.53	100.00

ADDITIONAL INFORMATION

THIRD PARTY RISK PROFILES

N/A

DEPOSITARY

The MGTS IBOSS OEIC sub-fund assets are held by the depositary, Bank of New York Mellon Ltd, which is one of the biggest trustee / depositary and custodians in the world. The assets held by Bank of New York Mellon Ltd are ring fenced as a separate legal entity, with the exception of some cash which is held on deposit with the Bank of New York Mellon Ltd.

MGTS IBOSS Figures are calculated on a Total Return basis with all income reinvested, assuming income is taxed at basic rates of income tax. Past performance is no guarantee of future performance.

The value of an investment and the income from it can fall as well as rise and investors may get back less than they invested. Risk factors should be taken into account and understood including (but not limited to) currency movements, market risk, liquidity risk, concentration risk, lack of certainty risk, inflation risk, performance risk, local market risk and credit risk. Investors should ensure that they have read and understood the Non UCITS Retail Scheme Key Investor Information Document and Supplementary Information Document, which contain important information. A copy of these documents will be available on the website or on request from Margetts Fund Management from launch. This communication does not purport to be all-inclusive or contain all of the information which a proposed investor may require in order to make a decision as to whether to invest in the Fund. Nothing in this document constitutes a recommendation suitable or appropriate to a recipient's individual circumstances or otherwise constitutes a personal recommendation. Data is provided by FE Analytics. Care has been taken to ensure that the information is correct but FE neither warrants, represents nor guarantees the contents of the information, nor does it accept any responsibility for errors, inaccuracies, omissions or any inconsistencies herein. FE data should only be given to retail clients if the IFA firm has the relevant licence with FE. This document has been issued by IBOSS Asset Management Limited which is authorised and regulated by the Financial Conduct Authority. Financial Services Register Number 697866.



FUND DETAILS

KEY PEOPLE



Chris Metcalfe IMC Chief Investment Officer

Chris has earned a reputation for building and maintaining successful model portfolios and running a close team to ensure they maintain their professional high standards of delivering an exceptional service and well researched portfolios with a consistent good track record.



Chris Rush IMC

Investment Manager

Chris provides critique through quantitative analysis, research and one to one manager meetings, leading to specific fund recommendations. His hands on experience and technical knowledge are intrinsic components to the decision making process.



Michael Heapy IMC

Senior Investment Analyst

Michael assists with the analysis of the funds and the provision of relevant data. Michael holds an IMC and the CFA UK Certificate in ESG Investing. He has also passed the II0 exam which awards him the certificate in discretionary investment management.



Rebecca Anscombe

Head of Systems

Rebecca creates, coordinates and implements the development of internal systems and processes within the Investment Team. Having passed R01 and R02, Rebecca has also completed IMC unit I and is now studying part 2 of the certificate.



Jack Roberts IMC

Investment Analyst Support lack's core responsibilities include portfolio performance reporting, as well as fund and competitor comparison analysis. Jack is IMC qualified.

PLATFORM AVAILABILTY



































WEALTHTIME®



THIRD PARTY RATINGS



CONTACT INFORMATION

IBOSS Asset Management 2 Sceptre House Hornbeam Square North Harrogate North Yorkshire HG2 8PB

Business Development Team Tracey Atkin: 07719 327524 **Kevin Morrison**: 07891 814345 Tanya Strand: 07902 307277 Dawid Lesniowski: 07907 574921

Email: enquiries@ibossltd.co.uk Phone: 01423 878840

Website: www.ibossam.com

The value of an investment and the income from it can fall as well as rise and investors may get back less than they invested. Risk factors should be taken into account and understood including (but not limited to) currency movements, market risk, liquidity risk, concentration risk, lack of certainty risk, inflation risk, performance risk, local market risk and credit risk. Investors should ensure that they have read and understood the Non UCITS Retail Scheme Key Investor Information Document and Supplementary Information Document, which contain important information. A copy of these documents will be available on the website or on request from Margetts Fund Management from launch. This communication does not purport to be all-inclusive or contain all of the information which a proposed investor may require in order to make a decision as to whether to invest in the Fund. Nothing in this document constitutes a recommendation suitable or appropriate to a recipient's individual circumstances or otherwise constitutes a personal recommendation. Care has been taken to ensure that the information is correct but IBOSS Asset Management neither warrants, represents nor guarantees the contents of the information, nor does it accept any responsibility for errors, inaccuracies, omissions or any inconsistencies herein. This document has been issued by IBOSS Asset Management Limited which is authorised and regulated by the Financial Conduct Authority. Financial Services Register Number 697866.

IBOSS Asset Management IAM 306.11.22