

# MPS SUSTAINABLE PORTFOLIO 6

## PORTFOLIO DETAILS

## PORTFOLIO OBJECTIVE

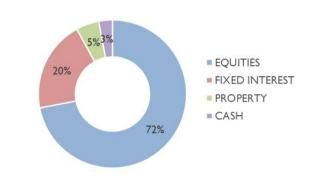
The objective of the Portfolio is to provide total return over any 6-year period. For these purposes, total return means the amount of capital and income an investor earns. Capital is at risk and there is no guarantee that the objective will be achieved. A key characteristic of the Portfolio is the adoption and use of a range of funds that fall under the IBOSS Sustainable Framework

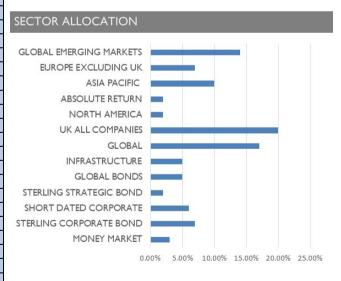
#### TARGET ALLOCATION

FUND ALLOCATION						
IA SECTOR	FUND	%				
MONEY MARKET	Cash Facility					
STERLING STRATEGIC	,					
BOND	EdenTree Responsible & Sustainable Sterling Bond	2%				
	Aegon Ethical Corporate Bond	3%				
STERLING CORRODATE	CT UK Social Bond					
STERLING CORPORATE BOND	EdenTree Responsible & Sustainable Short Dated Bond					
BOND	Rathbone Ethical Bond					
	Liontrust Sustainable Future Corporate Bond					
TARGETED ABS RETURN	TwentyFour Sustainable Short Term Bond Income					
GLOBAL CORPORATE						
BOND	iShares ESG Overseas Corporate Bond Index (UK)	2%				
GLOBAL MIXED BOND	Wellington Global Impact Bond Hedged	1%				
GLOBAL BONDS	BNY Mellon Sustainable Global Dynamic Bond	2%				
INFRASTRUCTURE	Lazard Global Listed Infrastructure Equity	2%				
INFRASTRUCTURE	M&G Global listed Infrastructure	3%				
GLOBAL EQUITY INCOME	Baillie Gifford Responsible Global Equity Income	2%				
	Janus Henderson Global Sustainable Equity	2%				
	Jupiter Ecology	2%				
0.004	Montanaro Better World	1%				
GLOBAL	Schroder Global Sustainable Value	4%				
	Ninety One Global Environment	3%				
	Vanguard ESG Developed World All Cap Equity Index	3%				
TARGETED ABS RETURN	BNY Mellon - Sustainable Real Return	2%				
NORTH AMERICA	FTGF ClearBridge US Equity Sustainability Leaders	2%				
	CT Responsible UK Equity	3%				
	Premier Miton Responsible UK Equity					
UK ALL COMPANIES	lanus Henderson UK Responsible Income					
	L&G Future World ESG UK Index	3%				
	Royal London Sustainable Leaders Trust					
	Slater Growth	2%				
UNCLASSIFIED	Trojan Ethical Income	2%				
	JPM Europe (ex-UK) Sustainable Equity	2%				
EUROPE EXC UK	Fidelity Sustainable European Equity					
	Vanguard SRI European Stock					
ASIA PACIFIC INC JAPAN	Stewart Investors Asia Pacific and Japan Sustainability	4%				
ASIA PACIFIC EXC JAPAN	Fidelity Sustainable Asia Equity					
	Stewart Investors Asia Pacific Sustainability					
SPECIALIST	Stewart Investors Global Emerging Markets Sustainability	2% 5%				
GLOBAL EMERGING	Vanguard ESG Emerging Markets All Cap Equity Index	5%				
MARKETS	Vontobel mtx Sustainable Emerging Markets Leaders	4%				

IMPORTANT INFORMATION				
Launch Date	01 November 2020			
Current Holdings	38			
Minimum Investment	£100			
Investment Management Charge	0.25%			
Underlying Portfolio Charge (Capped at 0.75%)	0.66%			
Transaction Cost	0.18%			
Benchmark	IA Flexible Investment			

#### **ASSET ALLOCATION**





The underlying portfolio charge is calculated using preferred share classes—these are subject to availability and may vary slightly between platforms. Cost caps are subject to the availability of the preferred share classes—further details are available upon request.

The value of investments may go up and down, and you may get back less than you invested originally. Risk factors should be taken into account and understood, including (but not limited to) currency movements, market risk, liquidity risk, concentration risk, lack of certainty risk, inflation risk, performance risk, local market risk and credit risk. This communication does not purport to be all-inclusive or contain all of the information that a proposed investor may require to decide whether to invest in the Portfolio. Nothing in this document constitutes a recommendation suitable or appropriate to a recipient's individual circumstances or otherwise constitutes a personal recommendation. This document has been issued by IBOSS Asset Management Limited, which is authorised and regulated by the Financial Conduct Authority. Financial Services Register Number 697866.





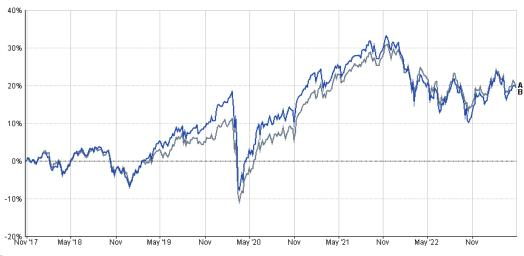
# MPS SUSTAINABLE PORTFOLIO 6

May 2023

# PORTFOLIO PERFORMANCE (to 30/04/2023)

	1.54				
Cumulative Performance	I Year	2 Year	3 Year	5 Year	Start of Data 31/10/2017
MPS Sustainable Portfolio 6	-0.95%	-4.30%	14.96%	19.16%	19.51%
IA Benchmark	-1.66%	-2.09%	21.79%	20.40%	20.29%
	'				
Discrete Performance	2018	2019	2020	2021	2022
MPS Sustainable Portfolio 6	-7.36%	21.88%	5.72%	8.84%	-11.41%
IA Benchmark	-6.72%	15.66%	6.70%	11.30%	-8.98%

#### START OF DATA PERFORMANCE LINE CHART (31/10/2017 - 30/04/2023)



A - IA Flexible Investment TR in GB [20.29%]
 B - MPS Sustainable Portfolio 6 09/05/2023 TR in GB [19.51%]

# 5 YEAR RATIO TABLE (to 30/04/2023)

	Portfolio	Benchmark
Alpha a measure of the fund's over- or under- performance by comparison to its benchmark	-0.34	0.00
Beta a statistical estimate of the fund's volatility by comparison to that of its benchmark	1.05	1.00
Sharpe the higher the Sharpe Ratio the better the relationship between the fund's risk and its return	0.14	0.17
Downside Risk represents an estimate on the potential loss on any investment	11.94	11.08
Volatility how widely a range of returns varied from the fund's average return over a particular period	11.09	10.33
Max Loss represents the worst running return over the period	-16.21	-15.53
Max DD represents the worst possible return over the period	-16.21	-15.53
Downside Capture represents the manager's performance in down-markets	103.45	100.00

## **ADDITIONAL INFORMATION**

# THIRD PARTY RISK PROFILES





Start of Data: 31/10/2017. The Managed Portfolio Service (MPS) past performance figures include simulated past performance to 01/11/2020. Simulated figures are based on the actual performance figures of the Portfolio Management Service research provided by IBOSS Limited. Past performance and the simulated past performance is not a reliable indicator of future performance. The Managed Portfolio Service (MPS) performance is produced using the preferred share classes, this may differ from platform to platform. The Managed Portfolio Service (MPS) is shown net of fund fees only, and does not incorporate platform costs, adviser's client fee, or DFM service charge. Data is provided by FE Analytics. Care has been taken to ensure that the information is correct, but FE neither warrants, represents, nor guarantees the contents of the information, nor does it accept any responsibility for errors, inaccuracies, omissions or any inconsistencies herein. FE data should only be given to retail clients if the IFA firm has the relevant licence with FE.

The value of investments may go up and down, and you may get back less than you invested originally.

Risk factors should be taken into account and understood, including (but not limited to) currency movements, market risk, liquidity risk, concentration risk, lack of certainty risk, inflation risk, performance risk, local market risk and credit risk. This communication does not purport to be all-inclusive or contain all of the information that a proposed investor may require to decide whether to invest in the Portfolio. Nothing in this document constitutes a recommendation suitable or appropriate to a recipient's individual circumstances or otherwise constitutes a personal recommendation. This document has been issued by IBOSS Asset Management Limited, which is authorised and regulated by the Financial Conduct Authority. Financial Services Register Number 697866.



## **FUND DETAILS**

#### KEY PEOPLE



Chris Metcalfe IMC Chief Investment Officer

Chris has earned a reputation for building and maintaining successful model portfolios and running a close team to ensure they maintain their professional high standards of delivering an exceptional service and well researched portfolios with a consistent good track record.



Chris Rush IMC

Investment Manager

Chris provides critique through quantitative analysis, research and one to one manager meetings, leading to specific fund recommendations. His hands on experience and technical knowledge are intrinsic components to the decision making process.



Michael Heapy IMC Senior Investment Analyst

Michael assists with the analysis of the funds and the provision of relevant data. Michael holds an IMC and the CFA UK Certificate in ESG

Investing. He has also passed the JIO exam which awards him the certificate in discretionary investment management.



Rebecca Anscombe

Head of Operations & Systems

Rebecca creates, coordinates and implements the development of internal systems and processes within the Investment Team. Having passed R01 and R02, Rebecca has also completed IMC unit I and is now studying part 2 of the certificate.



Jack Roberts IMC

Investment Analyst Support Jack's core responsibilities include portfolio performance reporting, as well as fund and competitor comparison analysis. Jack is IMC qualified.

## PLATFORM AVAILABILTY



Clabrda









**FundsNetwork** 











**Parmenion** 



# THIRD PARTY RATINGS





### **CONTACT INFORMATION**

IBOSS Asset Management 2 Sceptre House Hornbeam Square North Harrogate North Yorkshire HG2 8PB Business Development Team
Tracey Atkin: 07719 327524
Kevin Morrison: 07891 814345
Dawid Lesniowski: 07907 574921

Email: enquiries@ibossltd.co.uk

Phone: 01423 878840 Website: www.ibossam.com

The value of investments may go up and down, and you may get back less than you invested originally.

Risk factors should be taken into account and understood, including (but not limited to) currency movements, market risk, liquidity risk, concentration risk, lack of certainty risk, inflation risk, performance risk, local market risk and credit risk. This communication does not purport to be all-inclusive or contain all of the information that a proposed investor may require to decide whether to invest in the Portfolio. Nothing in this document constitutes a recommendation suitable or appropriate to a recipient's individual circumstances or otherwise constitutes a personal recommendation.

This document has been issued by IBOSS Asset Management Limited, which is authorised and regulated by the Financial Conduct Authority. Financial Services Register Number 697866.

IBOSS Asset Management