#### **IBOSS Asset Management MPS SUSTAINABLE PORTFOLIO 2**

November 2023

#### PORTFOLIO DETAILS

#### PORTFOLIO OBJECTIVE

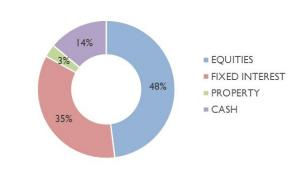
The objective of the Portfolio is to provide total return over any 5-year period. For these purposes, total return means the amount of capital and income an investor earns. Capital is at risk and there is no guarantee that the objective will be achieved. A key characteristic of the Portfolio is the adoption and use of a range of funds that fall under the IBOSS Sustainable Framework.

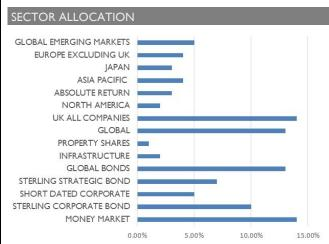
IMPORTANT INFORMATION				
Launch Date	01 November 2020			
Current Holdings	37			
Minimum Investment	£100			
Investment Management Charge	0.25%			
Underlying Portfolio Charge (Capped at 0.75%)	0.52%			
Transaction Cost	0.13%			
Benchmark	IA Mixed Investment 20-60% Shares			

#### TARGET ALLOCATION

FUND ALLOCATION  IA SECTOR  MONEY MARKET  Cash Facility abrdn Sterling Money Market Royal London Short Term Money Market  EdenTree Responsible & Sustainable Sterling Bond Royal London Ethical Bond  STERLING CORPORATE BOND  STERLING CORPORATE BOND  GLOBAL CORPORATE BOND  GLOBAL CORPORATE BOND  GLOBAL MIXED BOND  GLOBAL MIXED BOND  GLOBAL MIXED BOND  GLOBAL BONDS  BNY Mellon Sustainable Global Dynamic Bond  INFRASTRUCTURE  Lazard Global Listed Infrastructure Equity M&G Global listed Infrastructure  PROPERTY OTHER  GLOBAL  Janus Henderson Global Sustainable Equity Jupiter Ecology Ninety One Global Environment Schroder Global Sustainable Value Vanguard ESG Developed World All Cap Equity Index  FLEXIBLE INVESTMENT  NORTH AMERICA  UK ALL COMPANIES  CT Responsible UK Equity Janus Henderson UK Responsible Income L&G Future World ESG UK Index Royal London Sustainable Leaders Trust Slater Growth	
MONEY MARKET  Cash Facility abrdn Sterling Money Market Royal London Short Term Money Market  STERLING STRATEGIC BOND  EdenTree Responsible & Sustainable Sterling Bond Royal London Ethical Bond  STERLING CORPORATE BOND  Liontrust Sustainable Future Corporate Bond Rathbone Ethical Bond  CT UK Social Bond  GLOBAL CORPORATE BOND  GLOBAL MIXED BOND  Wellington Global Impact Bond Hedged  GLOBAL BONDS  BNY Mellon Sustainable Global Dynamic Bond  INFRASTRUCTURE  Lazard Global Listed Infrastructure Equity M&G Global listed Infrastructure  PROPERTY OTHER  GLOBAL  Janus Henderson Global Sustainable Equity Jupiter Ecology  Ninety One Global Sustainable Equity Jupiter Ecology  Ninety One Global Sustainable Value  Vanguard ESG Developed World All Cap Equity Index  FLEXIBLE INVESTMENT  Trojan Ethical  NORTH AMERICA  UK ALL COMPANIES  CT Responsible UK Equity Premier Miton Responsible UK Equity Janus Henderson UK Responsible Income L&G Future World ESG UK Index Royal London Sustainable Leaders Trust Slater Growth	
abrdn Sterling Money Market Royal London Short Term Money Market  BOND  EdenTree Responsible & Sustainable Sterling Bond Royal London Ethical Bond  STERLING CORPORATE BOND  EdenTree Responsible & Sustainable Sterling Bond Royal London Ethical Bond  CT UK Social Bond  CT UK Social Bond  GLOBAL CORPORATE BOND  GLOBAL MIXED BOND  GLOBAL MIXED BOND  GLOBAL BONDS  BNY Mellon Sustainable Global Dynamic Bond  INFRASTRUCTURE  Lazard Global Listed Infrastructure Equity  M&G Global listed Infrastructure  PROPERTY OTHER  GLOBAL  Janus Henderson Global Sustainable Equity  Jupiter Ecology  Ninety One Global Environment  Schroder Global Sustainable Value  Vanguard ESG Developed World All Cap Equity Index  FLEXIBLE INVESTMENT  NORTH AMERICA  Trojan Ethical  NORTH AMERICA  CT Responsible UK Equity  Janus Henderson UK Responsible Income  L&G Future World ESG UK Index  Royal London Sustainable Leaders Trust  Slater Growth	%
Royal London Short Term Money Market  STERLING STRATEGIC BOND  EdenTree Responsible & Sustainable Sterling Bond Royal London Ethical Bond  STERLING CORPORATE BOND  Liontrust Sustainable Future Corporate Bond Rathbone Ethical Bond  CT UK Social Bond  CT UK Social Bond  GLOBAL CORPORATE BOND  Shares ESG Overseas Corporate Bond Index (UK)  GLOBAL MIXED BOND  Wellington Global Impact Bond Hedged  GLOBAL BONDS  BNY Mellon Sustainable Global Dynamic Bond  INFRASTRUCTURE  Lazard Global Listed Infrastructure Equity  M&G Global listed Infrastructure  PROPERTY OTHER  GLOBAL  Janus Henderson Global Sustainable Equity  Jupiter Ecology  Ninety One Global Environment  Schroder Global Sustainable Value  Vanguard ESG Developed World All Cap Equity Index  FLEXIBLE INVESTMENT  NORTH AMERICA  UK ALL COMPANIES  CT Responsible UK Equity  Premier Miton Responsible UK Equity  Janus Henderson UK Responsible Income  L&G Future World ESG UK Index  Royal London Sustainable Leaders Trust  Slater Growth	2%
STERLING STRATEGIC BOND  EdenTree Responsible & Sustainable Sterling Bond Royal London Ethical Bond  Liontrust Sustainable Future Corporate Bond Rathbone Ethical Bond  CT UK Social Bond  CT UK Social Bond  GLOBAL CORPORATE BOND  GLOBAL MIXED BOND  GLOBAL MIXED BOND  GLOBAL BONDS  BNY Mellon Sustainable Global Dynamic Bond  INFRASTRUCTURE  Lazard Global Listed Infrastructure Equity  M&G Global listed Infrastructure  PROPERTY OTHER  GLOBAL  Janus Henderson Global Sustainable Equity  Jupiter Ecology  Ninety One Global Environment  Schroder Global Sustainable Value  Vanguard ESG Developed World All Cap Equity Index  FLEXIBLE INVESTMENT  NORTH AMERICA  UK ALL COMPANIES  CT Responsible UK Equity  Premier Miton Responsible UK Equity  Janus Henderson UK Responsible Income  L&G Future World ESG UK Index  Royal London Sustainable Leaders Trust  Slater Growth	6%
BOND Royal London Ethical Bond STERLING CORPORATE BOND Liontrust Sustainable Future Corporate Bond Rathbone Ethical Bond CT UK Social Bond CT UK Social Bond CT UK Social Bond GLOBAL CORPORATE BOND SINATES ESG Overseas Corporate Bond Index (UK) GLOBAL MIXED BOND Wellington Global Impact Bond Hedged GLOBAL BONDS BNY Mellon Sustainable Global Dynamic Bond INFRASTRUCTURE Lazard Global Listed Infrastructure Equity M&G Global listed Infrastructure PROPERTY OTHER GLOBAL Janus Henderson Global Sustainable Equity Jupiter Ecology Ninety One Global Environment Schroder Global Sustainable Value Vanguard ESG Developed World All Cap Equity Index FLEXIBLE INVESTMENT Trojan Ethical NORTH AMERICA UK ALL COMPANIES CT Responsible UK Equity Janus Henderson UK Responsible Income L&G Future World ESG UK Index Royal London Sustainable Leaders Trust Slater Growth	6%
Royal London Ethical Bond  STERLING CORPORATE BOND  Liontrust Sustainable Future Corporate Bond Rathbone Ethical Bond CT UK Social Bond  GLOBAL CORPORATE BOND  GLOBAL MIXED BOND  GLOBAL MIXED BOND  Wellington Global Impact Bond Hedged  GLOBAL BONDS  BNY Mellon Sustainable Global Dynamic Bond  INFRASTRUCTURE  Lazard Global Listed Infrastructure Equity M&G Global listed Infrastructure  PROPERTY OTHER  GLOBAL  Janus Henderson Global Sustainable Equity  Jupiter Ecology  Ninety One Global Environment Schroder Global Sustainable Value  Vanguard ESG Developed World All Cap Equity Index  FLEXIBLE INVESTMENT  NORTH AMERICA  UK ALL COMPANIES  CT Responsible UK Equity  Janus Henderson UK Responsible Income  L&G Future World ESG UK Index  Royal London Sustainable Leaders Trust  Slater Growth	5%
BOND Rathbone Ethical Bond CT UK Social Bond GLOBAL CORPORATE BOND IShares ESG Overseas Corporate Bond Index (UK) GLOBAL MIXED BOND Wellington Global Impact Bond Hedged GLOBAL BONDS BNY Mellon Sustainable Global Dynamic Bond INFRASTRUCTURE Lazard Global Listed Infrastructure Equity M&G Global listed Infrastructure PROPERTY OTHER IShares Environment & Low Carbon Tilt Real Estate Index GLOBAL Janus Henderson Global Sustainable Equity Jupiter Ecology Ninety One Global Environment Schroder Global Sustainable Value Vanguard ESG Developed World All Cap Equity Index FLEXIBLE INVESTMENT Trojan Ethical NORTH AMERICA UK ALL COMPANIES CT Responsible UK Equity Premier Miton Responsible UK Equity Janus Henderson UK Responsible Income L&G Future World ESG UK Index Royal London Sustainable Leaders Trust Slater Growth	2%
Rathbone Ethical Bond CT UK Social Bond GLOBAL CORPORATE BOND GLOBAL MIXED BOND Wellington Global Impact Bond Hedged GLOBAL BONDS BNY Mellon Sustainable Global Dynamic Bond INFRASTRUCTURE Lazard Global Listed Infrastructure Equity M&G Global listed Infrastructure PROPERTY OTHER GLOBAL Janus Henderson Global Sustainable Equity Jupiter Ecology Ninety One Global Environment Schroder Global Sustainable Value Vanguard ESG Developed World All Cap Equity Index FLEXIBLE INVESTMENT Trojan Ethical NORTH AMERICA UK ALL COMPANIES CT Responsible UK Equity Janus Henderson UK Responsible Income L&G Future World ESG UK Index Royal London Sustainable Leaders Trust Slater Growth	5%
GLOBAL CORPORATE BOND  Shares ESG Overseas Corporate Bond Index (UK)  GLOBAL MIXED BOND  Wellington Global Impact Bond Hedged  GLOBAL BONDS  BNY Mellon Sustainable Global Dynamic Bond  INFRASTRUCTURE  Lazard Global Listed Infrastructure Equity  M&G Global listed Infrastructure  PROPERTY OTHER  Shares Environment & Low Carbon Tilt Real Estate Index  GLOBAL  Janus Henderson Global Sustainable Equity  Jupiter Ecology  Ninety One Global Environment  Schroder Global Sustainable Value  Vanguard ESG Developed World All Cap Equity Index  FLEXIBLE INVESTMENT  Trojan Ethical  NORTH AMERICA  FTGF ClearBridge US Equity Sustainability Leaders  UK ALL COMPANIES  CT Responsible UK Equity  Premier Miton Responsible UK Equity  Janus Henderson UK Responsible Income  L&G Future World ESG UK Index  Royal London Sustainable Leaders Trust  Slater Growth	5%
BOND  IShares ESG Overseas Corporate Bond Index (UK) GLOBAL MIXED BOND  Wellington Global Impact Bond Hedged  BNY Mellon Sustainable Global Dynamic Bond  INFRASTRUCTURE  Lazard Global Listed Infrastructure Equity  M&G Global listed Infrastructure  PROPERTY OTHER  IShares Environment & Low Carbon Tilt Real Estate Index  GLOBAL  Janus Henderson Global Sustainable Equity  Jupiter Ecology  Ninety One Global Environment  Schroder Global Sustainable Value  Vanguard ESG Developed World All Cap Equity Index  FLEXIBLE INVESTMENT  Trojan Ethical  NORTH AMERICA  FTGF ClearBridge US Equity Sustainability Leaders  UK ALL COMPANIES  CT Responsible UK Equity  Premier Miton Responsible UK Equity  Janus Henderson UK Responsible Income  L&G Future World ESG UK Index  Royal London Sustainable Leaders Trust  Slater Growth	5%
GLOBAL BONDS  BNY Mellon Sustainable Global Dynamic Bond  INFRASTRUCTURE  Lazard Global Listed Infrastructure Equity  M&G Global listed Infrastructure  PROPERTY OTHER  iShares Environment & Low Carbon Tilt Real Estate Index  GLOBAL  Janus Henderson Global Sustainable Equity  Jupiter Ecology  Ninety One Global Environment  Schroder Global Sustainable Value  Vanguard ESG Developed World All Cap Equity Index  FLEXIBLE INVESTMENT  Trojan Ethical  NORTH AMERICA  FTGF ClearBridge US Equity Sustainability Leaders  UK ALL COMPANIES  CT Responsible UK Equity  Premier Miton Responsible UK Equity  Janus Henderson UK Responsible Income  L&G Future World ESG UK Index  Royal London Sustainable Leaders Trust  Slater Growth	5%
INFRASTRUCTURE  Lazard Global Listed Infrastructure Equity  M&G Global listed Infrastructure  PROPERTY OTHER  Shares Environment & Low Carbon Tilt Real Estate Index  GLOBAL  Janus Henderson Global Sustainable Equity  Jupiter Ecology  Ninety One Global Environment  Schroder Global Sustainable Value  Vanguard ESG Developed World All Cap Equity Index  FLEXIBLE INVESTMENT  Trojan Ethical  NORTH AMERICA  FTGF ClearBridge US Equity Sustainability Leaders  UK ALL COMPANIES  CT Responsible UK Equity  Premier Miton Responsible UK Equity  Janus Henderson UK Responsible Income  L&G Future World ESG UK Index  Royal London Sustainable Leaders Trust  Slater Growth	4%
M&G Global listed Infrastructure  PROPERTY OTHER  iShares Environment & Low Carbon Tilt Real Estate Index  Janus Henderson Global Sustainable Equity  Jupiter Ecology  Ninety One Global Environment  Schroder Global Sustainable Value  Vanguard ESG Developed World All Cap Equity Index  FLEXIBLE INVESTMENT  Trojan Ethical  NORTH AMERICA  FTGF ClearBridge US Equity Sustainability Leaders  UK ALL COMPANIES  CT Responsible UK Equity  Premier Miton Responsible UK Equity  Janus Henderson UK Responsible Income  L&G Future World ESG UK Index  Royal London Sustainable Leaders Trust  Slater Growth	4%
PROPERTY OTHER  iShares Environment & Low Carbon Tilt Real Estate Index  Janus Henderson Global Sustainable Equity  Jupiter Ecology  Ninety One Global Environment  Schroder Global Sustainable Value  Vanguard ESG Developed World All Cap Equity Index  FLEXIBLE INVESTMENT  Trojan Ethical  NORTH AMERICA  FTGF ClearBridge US Equity Sustainability Leaders  UK ALL COMPANIES  CT Responsible UK Equity  Premier Miton Responsible UK Equity  Janus Henderson UK Responsible Income  L&G Future World ESG UK Index  Royal London Sustainable Leaders Trust  Slater Growth	1%
Janus Henderson Global Sustainable Equity  Jupiter Ecology  Ninety One Global Environment  Schroder Global Sustainable Value  Vanguard ESG Developed World All Cap Equity Index  FLEXIBLE INVESTMENT  Trojan Ethical  NORTH AMERICA  FTGF ClearBridge US Equity Sustainability Leaders  UK ALL COMPANIES  CT Responsible UK Equity  Premier Miton Responsible UK Equity  Janus Henderson UK Responsible Income  L&G Future World ESG UK Index  Royal London Sustainable Leaders Trust  Slater Growth	1%
Jupiter Ecology  Ninety One Global Environment  Schroder Global Sustainable Value  Vanguard ESG Developed World All Cap Equity Index  FLEXIBLE INVESTMENT  Trojan Ethical  NORTH AMERICA  FTGF ClearBridge US Equity Sustainability Leaders  UK ALL COMPANIES  CT Responsible UK Equity  Premier Miton Responsible UK Equity  Janus Henderson UK Responsible Income  L&G Future World ESG UK Index  Royal London Sustainable Leaders Trust  Slater Growth	1%
Ninety One Global Environment Schroder Global Sustainable Value Vanguard ESG Developed World All Cap Equity Index FLEXIBLE INVESTMENT Trojan Ethical NORTH AMERICA FTGF ClearBridge US Equity Sustainability Leaders UK ALL COMPANIES CT Responsible UK Equity Premier Miton Responsible UK Equity Janus Henderson UK Responsible Income L&G Future World ESG UK Index Royal London Sustainable Leaders Trust Slater Growth	3%
Schroder Global Sustainable Value  Vanguard ESG Developed World All Cap Equity Index  FLEXIBLE INVESTMENT Trojan Ethical  NORTH AMERICA FTGF ClearBridge US Equity Sustainability Leaders  UK ALL COMPANIES  CT Responsible UK Equity Premier Miton Responsible UK Equity Janus Henderson UK Responsible Income  L&G Future World ESG UK Index Royal London Sustainable Leaders Trust  Slater Growth	2%
Vanguard ESG Developed World All Cap Equity Index  FLEXIBLE INVESTMENT Trojan Ethical  NORTH AMERICA FTGF ClearBridge US Equity Sustainability Leaders  UK ALL COMPANIES  CT Responsible UK Equity  Premier Miton Responsible UK Equity  Janus Henderson UK Responsible Income  L&G Future World ESG UK Index  Royal London Sustainable Leaders Trust  Slater Growth	2%
FLEXIBLE INVESTMENT  NORTH AMERICA  FTGF ClearBridge US Equity Sustainability Leaders  UK ALL COMPANIES  CT Responsible UK Equity  Premier Miton Responsible UK Equity  Janus Henderson UK Responsible Income  L&G Future World ESG UK Index  Royal London Sustainable Leaders Trust  Slater Growth	3%
NORTH AMERICA  FTGF ClearBridge US Equity Sustainability Leaders  UK ALL COMPANIES  CT Responsible UK Equity  Premier Miton Responsible UK Equity  Janus Henderson UK Responsible Income  L&G Future World ESG UK Index  Royal London Sustainable Leaders Trust  Slater Growth	3%
UK ALL COMPANIES  CT Responsible UK Equity  Premier Miton Responsible UK Equity  Janus Henderson UK Responsible Income  L&G Future World ESG UK Index  Royal London Sustainable Leaders Trust  Slater Growth	3%
Premier Miton Responsible UK Equity  Janus Henderson UK Responsible Income  L&G Future World ESG UK Index  Royal London Sustainable Leaders Trust  Slater Growth	2%
Janus Henderson UK Responsible Income  L&G Future World ESG UK Index  Royal London Sustainable Leaders Trust  Slater Growth	2%
L&G Future World ESG UK Index Royal London Sustainable Leaders Trust Slater Growth	2%
Royal London Sustainable Leaders Trust Slater Growth	2%
Slater Growth	2%
	2%
	2%
UNCLASSIFIED Trojan Ethical Income	2%
EUROPE EXC UK JPM Europe (ex-UK) Sustainable Equity	1%
EdenTree Responsible & Sustainable European Equity	1%
Vanguard SRI European Stock	2%
JAPAN BlackRock iShares Japan Equity ESG Index (UK)	3%
ASIA PACIFIC EXC JAPAN Fidelity Sustainable Asia Equity	2%
Stewart Investors Asia Pacific Sustainability	2%
SPECIALIST Stewart Investors Global Emerging Markets Sustainability	2%
GLOBAL EMERGING Vanguard ESG Emerging Markets All Cap Equity Index	1%
MARKETS  Vontobel mtx Sustainable Emerging Markets Leaders	2%

#### **ASSET ALLOCATION**





#### **IBOSS RISK SCORE**



EVEN A PORTFOLIO IN THE LOWEST RISK CATEGORY IS NOT RISK-FREE

IBOSS Asset Management



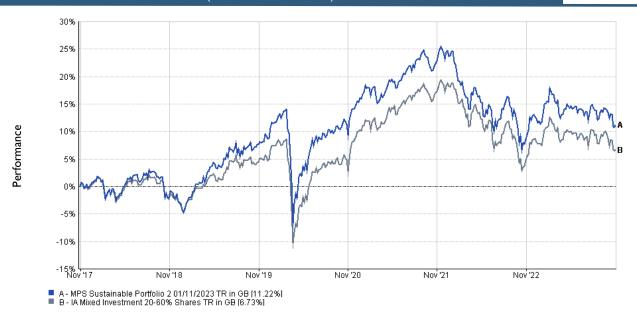
## IBOSS Asset Management MPS SUSTAINABLE PORTFOLIO 2

November 2023

#### PORTFOLIO PERFORMANCE (to 31/10/2023)

Cumulative Performance	l Year	2 Year	3 Year	5 Year	Start of Data 31/10/2017
MPS Sustainable Portfolio 2	2.11%	-9.50%	1.78%	12.91%	11.22%
IA Benchmark	1.67%	-9.01%	3.85%	8.78%	6.73%
Discrete Calendar Year Performance	2018	2019	2020	2021	2022
MPS Sustainable Portfolio 2	-5.36%	16.09%	5.00%	6.76%	-10.23%
IA Benchmark	-5.10%	11.84%	3.51%	7.20%	-9.47%

#### START OF DATA PERFORMANCE LINE CHART (31/10/2017 - 31/10/2023)



#### 5 YEAR RATIO TABLE (to 31/10/2023)

	Portfolio	Benchmark
Alpha a measure of the fund's over- or under- performance by comparison to its benchmark	0.78	0.00
Beta a statistical estimate of the fund's volatility by comparison to that of its benchmark	0.99	1.00
Sharpe the higher the Sharpe Ratio the better the relationship between the fund's risk and its return	0.30	0.21
Downside Risk represents an estimate on the potential loss on any investment	9.43	9.10
<b>Volatility</b> how widely a range of returns varied from the fund's average return over a particular period	8.31	8.24
Max Loss represents the worst running return over the period	-11.97	-12.89
Max DD represents the worst possible return over the period	-13.24	-12.89
Downside Capture represents the manager's performance in down-markets	99.34	100.00

#### ADDITIONAL INFORMATION

#### THIRD PARTY RISK PROFILES





Start of Data: 31/10/2017. The Managed Portfolio Service (MPS) past performance figures include simulated past performance to 01/11/2020. Simulated figures are based on the actual performance figures of the Portfolio Management Service research provided by IBOSS Limited. Past performance and the simulated past performance is not a reliable indicator of future performance. The Managed Portfolio Service (MPS) performance is produced using the preferred share classes, this may differ from platform to platform. The Managed Portfolio Service (MPS) is shown net of fund fees only, and does not incorporate platform costs, adviser's client fee, or DFM service charge. Data is provided by FE Analytics. Care has been taken to ensure that the information is correct, but FE neither warrants, represents, nor guarantees the contents of the information, nor does it accept any responsibility for errors, inaccuracies, omissions or any inconsistencies herein. FE data should only be given to retail clients if the IFA firm has the relevant licence with FE.

# MANAGED PORTFOLIO SERVICE

November 2023

#### **FUND DETAILS**

#### KEY PEOPLE



Chris Metcalfe IMC Chief Investment Officer

Chris has earned a reputation for building and maintaining successful model portfolios and running a close team to ensure they maintain their professional high standards of delivering an exceptional service and well researched portfolios with a consistent good track record.



Chris Rush IMC

Investment Manager

Chris provides critique through quantitative analysis, research and one to one manager meetings, leading to specific fund recommendations. His hands on experience and technical knowledge are intrinsic components to the decision making process.



Michael Heapy IMC

Senior Investment Analyst
Michael assists with the
analysis of the funds and the
provision of relevant data.
Michael holds an IMC and the
CFA UK Certificate in ESG
Investing. He has also passed
the J10 exam which awards
him the certificate in
discretionary investment



Rebecca Anscombe

Head of Operations & Systems

Rebecca creates, coordinates and implements the development of internal systems and processes within the Investment Team. Having passed R01 and R02, Rebecca has also completed IMC unit I and is now studying part 2 of the certificate.



Jack Roberts IMC

Investment Analyst Support Jack's core responsibilities include portfolio performance reporting, as well as fund and competitor comparison analysis. Jack is IMC qualified.

#### PLATFORM AVAILABILTY



**Clabrdn** 



management.







**FundsNetwork** 











**Parmenion** 



#### THIRD PARTY RATINGS





#### **CONTACT INFORMATION**

IBOSS Asset Management 2 Sceptre House Hornbeam Square North Harrogate North Yorkshire HG2 8PB Business Development Team
Tracey Atkin: 07719 327524
Kevin Morrison: 07891 814345
Dawid Lesniowski: 07907 574921

Email: enquiries@ibossltd.co.uk

Phone: 01423 878840
Website: www.ibossam.com



### MPS SUSTAINABLE PORTFOLIO 2

November 2023

IBOSS Asset Management

#### IMPORTANT INFORMATION

The underlying portfolio charge is calculated using preferred share classes—these are subject to availability and may vary slightly between platforms.

Cost caps are subject to the availability of the preferred share classes—further details are available upon request.

The value of an investment and the income from it can fall as well as rise and investors may get back less than they invested. Risk factors should be taken into account and understood including (but not limited to) currency movements, market risk, liquidity risk, concentration risk, lack of certainty risk, inflation risk, performance risk, local market risk and credit risk. This communication does not purport to be all-inclusive or contain all of the information which a proposed investor may require in order to make a decision as to whether to invest in the Portfolio. Nothing in this document constitutes a recommendation suitable or appropriate to a recipient's individual circumstances or otherwise constitutes a personal recommendation. Care has been taken to ensure that the information is correct but IBOSS Asset Management neither warrants, represents nor guarantees the contents of the information, nor does it accept any responsibility for errors, inaccuracies, omissions or any inconsistencies herein.

This document has been issued by IBOSS Asset Management Limited which is authorised and regulated by the Financial Conduct Authority. Financial Services Register Number 697866.

IBOSS Asset Management Limited is owned by Kingswood Holdings Limited, an AIM listed company incorporated in Guernsey (registered number: 42316).

Published: November 2023

IAM 314.11.23