### **IBOSS**

#### PORTFOLIO DETAILS

#### PORTFOLIO OBJECTIVE

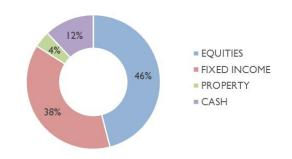
The objective of the Portfolio is to provide total return over any 5-year period. For these purposes, total return means the amount of capital and income an investor earns. Capital is at risk and there is no guarantee that the objective will be achieved. A key characteristic of the Portfolio is the use of Passive/Index funds to provide a diverse range of investable assets.

IMPORTANT INFORMATION				
Launch Date	01 September 2019			
Current Holdings	30			
Minimum Investment	£100			
Investment Management Charge	0.15%			
Underlying Portfolio Charges - Capped at 0.14%	0.13%			
Transaction Cost	0.06%			
Benchmark	IA Mixed Investment 20-60% Shares			

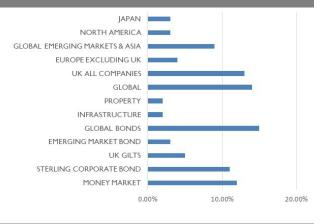
#### TARGET ALLOCATION

FUND ALLOCATION				
IA Sector	Fund	%		
MONEY MARKET	Cash Facility			
	Royal London Short Term Money Market	4%		
SHORT TERM MONEY MARKET	Vanguard Sterling Short Term Money Market	6%		
STERLING CORPORATE BOND	BlackRock Corporate Bond I to 10 Year			
	L&G Short Dated Sterling Corporate Bond Index	1%		
	L&G Sterling Corporate Bond Index	6%		
UK GILTS	Vanguard UK Government Bond Index	5%		
GLOBAL GOV BONDS	Royal London International Government Bond 4			
global em bonds	L&G Emerging Markets Government Bond Index (\$)	3%		
global bonds	iShares ESG Overseas Corporate Bond Index (UK)	3%		
	Vanguard US Government Bond Index	3%		
	Vanguard Global Short-Term Bond Index Hedged	3%		
	Vanguard Global Bond Index Hedged	5%		
INFRASTRUCTURE	L&G Global Infrastructure Index	2%		
PROPERTY	L&G Global Real Estate Dividend Index	2%		
UK ALL COMPANIES	L&G UK 100 Index Trust	3%		
ik all companies	L&G UK Mid Cap Index	6%		
	L&G UK Index Trust	4%		
NORTH AMERICA	L&G US Index Trust	3%		
EUROPE EXC UK	HSBC European Index	3%		
	Vanguard SRI European Stock	1%		
ASIA PACIFIC INC JAPAN	iShares Japan Equity Index (UK)	3%		
ASIA PACIFIC EXC JAPAN	Fidelity Index Pacific ex Japan	1%		
	L&G Pacific Index Trust	2%		
GLOBAL EMERGING MARKETS	iShares Emerging Markets Equity Index	3%		
	L&G Global Emerging Markets Index	3%		
GLOBAL	L&G Global 100 Index Trust	2%		
	Vanguard Global Equity Income	5%		
	Vanguard Global Small-Cap Index	3%		
	L&G International Index Trust	4%		

#### ASSET ALLOCATION



#### SECTOR ALLOCATION



### IBOSS RISK SCORE



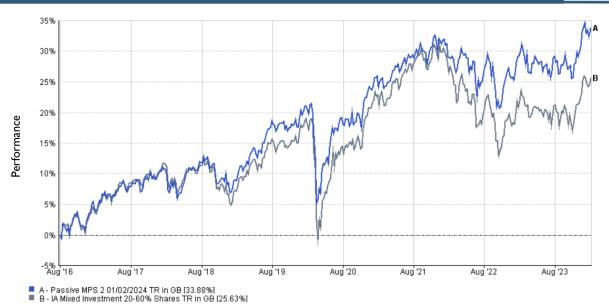
EVEN A PORTFOLIO IN THE LOWEST RISK CATEGORY IS NOT RISK-FREE



PORTFOLIO PERFORMANCE (to 31/01/2024)

Cumulative Performance	l Year	2 Year	3 Year	5 Year	Start of Data 31/07/2016	
Passive MPS Portfolio 2	3.59%	3.81%	8.15%	22.03%	33.88%	
IA Benchmark	3.23%	-0.66%	3.61%	16.39%	25.63%	
Discrete Calendar Year Performance	2017	2018	2019	2020	2021	2022
Passive MPS Portfolio 2	6.46%	-3.09%	11.79%	3.78%	6.29%	-4.96%
IA Benchmark	7.16%	-5.10%	11.84%	3.51%	7.20%	-9.47%

#### START OF DATA PERFORMANCE LINE CHART (31/07/2016 - 31/01/2024)



#### 5 YEAR RATIO TABLE (to 31/01/2024)

	Portfolio	Benchmark
Alpha a measure of the fund's over- or under- performance by comparison to its benchmark		0.00
Beta a statistical estimate of the fund's volatility by comparison to that of its benchmark	0.86	1.00
Sharpe the higher the Sharpe Ratio the better the relationship between the fund's risk and its return	0.55	0.37
Downside Risk represents an estimate on the potential loss on any investment	7.18	8.95
<b>Volatility</b> how widely a range of returns varied from the fund's average return over a particular period	7.36	8.39
Max Loss represents the worst running return over the period	-9.93	-12.89
Max DD represents the worst possible return over the period		-12.89
Downside Capture represents the manager's performance in down-markets	87.47	100.00

Start of Data: 31/07/2016. The Passive Managed Portfolio Service (MPS) past performance figures include simulated past performance to 01/08/2019. Simulated figures are based on the actual performance figures of the Portfolio Management Service research provided by IBOSS Limited. Past performance and the simulated past performance is not a reliable indicator of future performance. The Managed Portfolio Service (MPS) performance is produced using the preferred share classes, this may differ from platform to platform. The Managed Portfolio Service (MPS) is shown net of fund fees only, and does not incorporate platform costs, adviser's client fee, or DFM service charge. Data is provided by FE Analytics. Care has been taken to ensure that the information is correct, but FE neither warrants, represents, nor guarantees the contents of the information, nor does it accept any responsibility for errors, inaccuracies, omissions or any inconsistencies herein. FE data should only be given to retail clients if the IFA firm has the relevant licence with FE.

# IBOSS

#### FUND DETAILS

KEY PEOPLE



**Chris Metcalfe** IMC Chief Investment Officer

Chris has earned a reputation for building and maintaining successful model portfolios and running a close team to ensure they maintain their professional high standards of delivering an exceptional service and well researched portfolios with a consistent good track record.



**Chris Rush** IMC Investment Manager

Chris provides critique through quantitative analysis, research and one to one manager meetings, leading to specific fund recommendations. His hands on experience and technical knowledge are intrinsic components to the decision making process.

Michael Heapy IMC Senior Investment Analyst Michael assists with the analysis of the funds and the provision of relevant data. Michael holds an IMC and the CFA UK Certificate in ESG Investing. He has also passed the JI0 exam which awards him the certificate in discretionary investment management.



**Rebecca Anscombe** Head of Operations & Systems

Rebecca creates, coordinates and implements the development of internal systems and processes within the Investment Team. Having passed R01 and R02, Rebecca has also completed IMC unit I and is now studying part 2 of the certificate.



Jack Roberts IMC Investment Analyst Support

Jack's core responsibilities include portfolio performance reporting, as well as fund and competitor comparison analysis. Jack is IMC qualified.

#### PLATFORM AVAILABILTY



The value of investments may go up and down, and you may get back less than you invested originally.

Risk factors should be taken into account and understood, including (but not limited to) currency movements, market risk, liquidity risk, concentration risk, lack of certainty risk, inflation risk, performance risk, local market risk and credit risk. This communication does not purport to be all-inclusive or contain all of the information that a proposed investor may require to decide whether to invest in the Portfolio. Nothing in this document constitutes a recommendation suitable or appropriate to a recipient's individual circumstances or otherwise constitutes a personal recommendation. This document has been issued by IBOSS Asset Management Limited, which is authorised and regulated by the Financial Conduct Authority. Financial Services Register

This document has been issued by IBOSS Asset Management Limited, which is authorised and regulated by the Financial Conduct Authority. Financial Services Register Number 697866.

## **IBOSS**

#### IMPORTANT INFORMATION

The underlying portfolio charge is calculated using preferred share classes—these are subject to availability and may vary slightly between platforms.

Cost caps are subject to the availability of the preferred share classes—further details are available upon request.

The value of an investment and the income from it can fall as well as rise and investors may get back less than they invested. Risk factors should be taken into account and understood including (but not limited to) currency movements, market risk, liquidity risk, concentration risk, lack of certainty risk, inflation risk, performance risk, local market risk and credit risk. This communication does not purport to be all-inclusive or contain all of the information which a proposed investor may require in order to make a decision as to whether to invest in the Portfolio. Nothing in this document constitutes a recommendation suitable or appropriate to a recipient's individual circumstances or otherwise constitutes a personal recommendation. Care has been taken to ensure that the information is correct but IBOSS Asset Management neither warrants, represents nor guarantees the contents of the information, nor does it accept any responsibility for errors, inaccuracies, omissions or any inconsistencies herein.

This document has been issued by IBOSS Asset Management Limited which is authorised and regulated by the Financial Conduct Authority. Financial Services Register Number 697866.

IBOSS Asset Management Limited is owned by Kingswood Holdings Limited, an AIM listed company incorporated in Guernsey (registered number: 42316).

Published: February 2024