# BLENDED 5: 50% MGTS IBOSS 4 / 50% MGTS IBOSS 6

February 2025

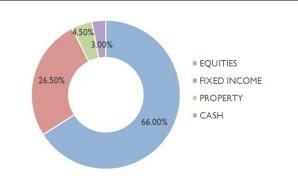
# **FUND DETAILS**

IMPORTANT INFORMATION				
IBOSS Risk Level	5			
Current Holdings	45			
Passive Holdings	8 (27%)			
Minimum Investment	£100			
OCF (Capped at 1.00%)	0.99%			
Transaction Cost	0.16%			
Benchmark	50% IA 40%-85% Shares / 50% IA Flexible Investment			

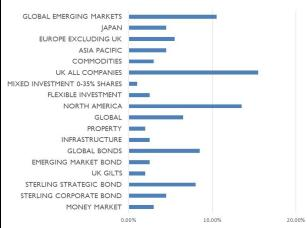
## TARGET ALLOCATION

A SECTOR	EL DAD	61
MONEY MARKET	FUND	%
STERLING CORPORATE BOND	Money Market / Cash Holdings	3.00%
TERLING CORPORATE BOIND	Artemis High Income	2.00%
	Invesco Monthly Income Plus (UK)	1.00%
	Man GLG Sterling Corporate Bond	2.00%
	Rathbone Ethical Bond	2.50%
STERLING STRATEGIC BOND	L&G Strategic Bond	2.50%
	M&G Optimal Income	2.50%
JK GILTS	Royal London UK Government Bond	2.00%
GLOBAL GOV BONDS	Royal London International Government Bond	3.00%
GLOBAL EM BONDS	M&G Emerging Markets Bond	2.50%
GLOBAL BONDS	Vanguard Global Bond Index Institutional Plus Hedged	3.50%
JSD GOV BOND	Vanguard US Government Bond Index Institutional Plus	2.00%
MIXED INVESTMENT 0-35% SHARES	Ninety One Diversified Income	1.00%
NFRASTRUCTURE	M&G Global Listed Infrastructure	1.50%
	Lazard Global Listed Infrastructure Equity	1.00%
PROPERTY	L&G Global Real Estate Dividend Index	0.50%
	Schroder Global Cities Real Estate	1.00%
	CT Global Real Estate Securities	0.50%
ELEXIBLE INVESTMENT	Trojan Ethical	2.50%
SPECIALIST	Ninety One Global Gold	1.50%
	JPM Natural Resources	1.50%
JK ALL COMPANIES	Polar Capital UK Value Opportunities	2.50%
	L&G UK 100 Index Trust	3.00%
	Fidelity Special Situations	3.00%
	Artemis UK Select	3.00%
JK EQUITY INCOME	Man GLG Income	2.00%
	BNY Mellon UK Income	2.00%
EUROPE EXCLUDING UK	Liontrust European Dynamic	2.50%
	Janus Henderson European Smaller Companies	1.00%
	HSBC European Index	2.00%
ASIA PACIFIC EX JAPAN	Fidelity Asia Pacific Opportunities	2.50%
	Federated Hermes Asia ex-Japan Equity	2.00%
APAN	M&G Japan	1.00%
	CT Japan	2.00%
	iShares Japan Equity Index (UK)	1.50%
GLOBAL EMERGING MARKETS	Lazard Emerging Markets	2.00%
	M&G Global Emerging Markets	2.00%
	L&G Global Emerging Markets Index	6.50%
	L&G US Index Trust	8.00%
NORTH AMERICA		5.5570
NORTH AMERICA	Federated Hermes US SMID Fauity	2.50%
North America	Federated Hermes US SMID Equity  M&G North American Value	2.50%
	M&G North American Value	3.00%
NORTH AMERICA		

#### ASSET ALLOCATION



## SECTOR ALLOCATION



#### **IBOSS RISK SCORE**



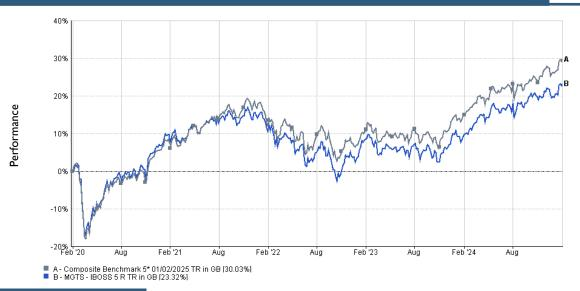
LOWER RISK HIGHER RISK

# BLENDED 5: 50% MGTS IBOSS 4 / 50% MGTS IBOSS 6

FUND PERFORMANCE (to 31/01/2025)

	Cumulative Performance (to 31/01/2024)				Discrete Calendar Year Performance						
	l Year	2 Year	3 Year	5 Year	Since Launch	2019	2020	2021	2022	2023	2024
MGTS IBOSS BLENDED 5	12.22%	14.01%	11.94%	23.32%	64.44%	14.56%	7.53%	7.09%	-10.30%	6.84%	8.02%
IA Benchmark	13.01%	17.53%	15.44%	30.03%	83.10%	15.72%	6.01%	11.12%	-9.51%	7.58%	9.20%

#### 5 YEAR PERFORMANCE LINE CHART (31/01/2020 - 31/01/2025)



#### 5 YEAR RATIO TABLE (to 31/01/2025)

	Fund	Benchmark
Alpha a measure of the fund's over- or under- performance by comparison to its benchmark	-0.64	0.00
Beta a statistical estimate of the fund's volatility by comparison to that of its benchmark	0.92	1.00
Sharpe the higher the Sharpe Ratio the better the relationship between the fund's risk and its return	0.46	0.54
Downside Risk represents an estimate on the potential loss on any investment	9.40	11.01
<b>Volatility</b> how widely a range of returns varied from the fund's average return over a particular period	9.38	10.00
Max Loss represents the worst running return over the period	-13.79	-15.14
Max DD represents the worst possible return over the period	-14.06	-15.14
Downside Capture represents the manager's performance in down-markets	95.16	100.00

# ADDITIONAL INFORMATION

#### THIRD PARTY RISK PROFILES

N/A

#### DEPOSITARY

The MGTS IBOSS OEIC sub-fund assets are held by the depositary, Bank of New York Mellon Ltd, which is one of the biggest trustee / depositary and custodians in the world. The assets held by Bank of New York Mellon Ltd are ring fenced as a separate legal entity, with the exception of some cash which is held on deposit with the Bank of New York Mellon Ltd.

\*Composite benchmark: 50% IA Mixed Investment 40-85% Shares / 50% IA Flexible Investment

MGTS IBOSS Figures are calculated on a Total Return basis with all income reinvested, assuming income is taxed at basic rates of income tax. Past performance is no guarantee of future performance.

Data is provided by FE Analytics. Care has been taken to ensure that the information is correct but FE neither warrants, represents nor guarantees the contents of the information, nor does it accept any responsibility for errors, inaccuracies, omissions or any inconsistencies herein. FE data should only be given to retail clients if the IFA firm has the relevant licence with FE.



#### **FUND DETAILS**

#### KEY PEOPLE



Chris Metcalfe IMC Chief Investment Officer

Chris has earned a reputation for building and maintaining successful model portfolios and running a close team to ensure they maintain their professional high standards of delivering an exceptional service and well researched portfolios with a consistent good track record.



**Chris Rush IMC** 

Investment Manager

Chris provides critique through quantitative analysis, research and one to one manager meetings, leading to specific fund recommendations. His hands on experience and technical knowledge are intrinsic components to the decision making process.



Michael Heapy IMC Senior Investment Analyst

Michael assists with the analysis of the funds and the provision of relevant data. Michael holds an IMC and the

CFA UK Certificate in ESG Investing. He has also passed the II0 exam which awards him the certificate in discretionary investment management.



Rebecca Anscombe

Head of Operations & Systems

Rebecca creates, coordinates and implements the development of internal systems and processes within the Investment Team, Having passed R01 and R02, Rebecca has also completed IMC unit I and is now studying part 2 of the certificate.



Jack Roberts IMC

Investment Analyst Support lack's core responsibilities include portfolio performance reporting, as well as fund and competitor comparison analysis. Jack is IMC qualified.

#### PLATFORM AVAILABILTY







































#### THIRD PARTY RATINGS





# CONTACT INFORMATION

2 Sceptre House Harrogate North Yorkshire HG2 8PB

IBOSS Asset Management Email: enquiries@ibossltd.co.uk

Phone: 01423 878840 Hornbeam Square North Website: www.ibossam.com



# BLENDED 5: 50% MGTS IBOSS 4 / 50% MGTS IBOSS 6

ebruary 2025

**IBOSS Asset Management** 

#### IMPORTANT INFORMATION

The value of an investment and the income from it can fall as well as rise and investors may get back less than they invested. The recommended holding period does not provide any guarantee that the objective will be achieved and investors should be aware that capital and the income distributed are at risk. Risk factors should be taken into account and understood including (but not limited to) currency movements, market risk, liquidity risk, concentration risk, lack of certainty risk, inflation risk, performance risk, local market risk and credit risk. Investors should ensure that they have read and understood the Non UCITS Retail Scheme Key Investor Information Document and Supplementary Information Document, which contain important information. A copy of these documents will be available on the website or on request from Margetts Fund Management from launch. This communication does not purport to be all-inclusive or contain all of the information which a proposed investor may require in order to make a decision as to whether to invest in the Fund. Nothing in this document constitutes a recommendation suitable or appropriate to a recipient's individual circumstances or otherwise constitutes a personal recommendation. Care has been taken to ensure that the information is correct but IBOSS Asset Management neither warrants, represents nor guarantees the contents of the information, nor does it accept any responsibility for errors, inaccuracies, omissions or any inconsistencies herein.

This document has been issued by IBOSS Asset Management Limited which is authorised and regulated by the Financial Conduct Authority. Firm Reference Number 697866.

IBOSS Asset Management Limited is owned by Kingswood Holdings Limited, an AIM listed company incorporated in Guernsey (registered number: 42316).

February 2025