PASSIVE MPS PORTFOLIO I February 2025

PORTFOLIO DETAILS

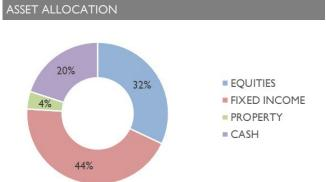
PORTFOLIO OBJECTIVE

The objective of the Portfolio is to provide total return over any 4-year period. For these purposes, total return means the amount of capital and income an investor earns. Capital is at risk and there is no guarantee that the objective will be achieved. A key characteristic of the Portfolio is the use of Passive/Index funds to provide a diverse range of investable assets.

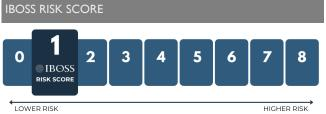
IMPORTANT INFORMATION				
Launch Date	01 September 2019			
Current Holdings	29			
Minimum Investment	£100			
Investment Management Charge	0.15%			
Underlying Portfolio Charges - Capped at 0.14%	0.13%			
Transaction Cost	0.05%			
Benchmark	IA Mixed Investment 0%-35% Shares			

TARGET ALLOCATION

FUND ALLOCATION		
IA Sector	Fund	%
MONEY MARKET	Cash Facility	2%
	Royal London Short Term Money Market	8%
	L&G Cash Trust	4%
SHORT TERM MONEY MARKET	Vanguard Sterling Short Term Money Market	6%
STERLING CORPORATE BOND	BlackRock Corporate Bond I to 10 Year	5%
	L&G Short Dated Sterling Corporate Bond Index	1%
	L&G Sterling Corporate Bond Index	6%
UK GILTS	Vanguard UK Government Bond Index	6%
GLOBAL GOV BONDS	Royal London International Government Bond	4%
GLOBAL EM BONDS	L&G Emerging Markets Government Bond Index (\$)	4%
GLOBAL BONDS	iShares ESG Screened Overseas Corporate Bond Index (UK)	4%
	Vanguard US Government Bond Index	4%
	Vanguard Global Short-Term Bond Index Hedged	3%
	Vanguard Global Bond Index Hedged	7%
INFRASTRUCTURE	L&G Global Infrastructure Index	2%
PROPERTY	L&G Global Real Estate Dividend Index	2%
UK ALL COMPANIES	L&G UK 100 Index Trust	2%
	L&G UK Mid Cap Index	2%
	L&G UK Index Trust	3%
NORTH AMERICA	L&G US Index Trust	3%
EUROPE EXC UK	HSBC European Index	3%
ASIA PACIFIC EXC JAPAN	Fidelity Index Pacific ex Japan	1%
JAPAN	iShares Japan Equity Index (UK)	2%
GLOBAL EMERGING MARKETS	iShares Emerging Markets Equity Index	2%
	L&G Global Emerging Markets Index	2%
GLOBAL	L&G Global 100 Index Trust	2%
	Vanguard Global Equity Income	4%
	Vanguard Global Small-Cap Index	2%
	L&G International Index Trust	4%







EVEN A PORTFOLIO IN THE LOWEST RISK CATEGORY IS NOT RISK-FREE

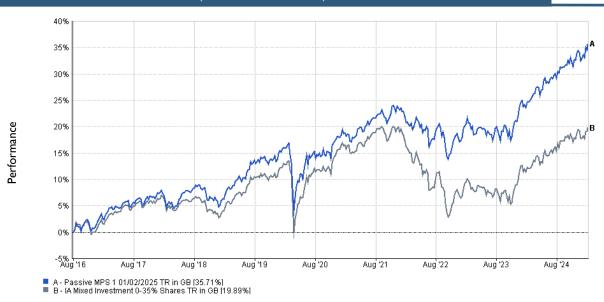
PASSIVE MPS PORTFOLIO I February 2025

PORTFOLIO PERFORMANCE (to 31/01/2025)

Cumulative Performance	l Year	2 Year	3 Year	5 Year	Start of Data 31/07/2016**
Passive MPS Portfolio I	8.93%	12.81%	11.93%	17.49%	35.71%
IA Benchmark	6.81%	9.71%	3.00%	6.54%	19.89%

Discrete Calendar Year Performance	2018**	2019**	2020	2021	2022	2023	2024
Passive MPS Portfolio I	-2.25%	9.35%	2.92%	4.38%	-4.80%	6.37%	6.43%
IA Benchmark	-3.35%	8.72%	3.90%	2.84%	-10.87%	5.97%	4.42%

START OF DATA PERFORMANCE LINE CHART (31/07/2016 - 31/01/2025)**



5 YEAR RATIO TABLE (to 31/01/2025)

	Portfolio	Benchmark
Alpha a measure of the fund's over- or under- performance by comparison to its benchmark (Decimal)	2.17	0.00
Beta a statistical estimate of the fund's volatility by comparison to that of its benchmark (Decimal)	0.84	1.00
Sharpe the higher the Sharpe Ratio the better the relationship between the fund's risk and its return (Decimal)	0.59	0.20
Downside Risk represents an estimate on the potential loss on any investment (%)	5.85	7.53
Volatility how widely a range of returns varied from the fund's average return over a particular period (%)	5.58	6.53
Max Loss represents the worst running return over the period (%)	-7.09	-8.59
Max DD represents the worst possible return over the period (%)	-7.32	-13.28
Downside Capture represents the manager's performance in down-markets (%)	78.83	100.00

ADDITIONAL INFORMATION

THIRD PARTY RISK PROFILES



Start of Data: 31/07/2016. **The Passive Managed Portfolio Service (MPS) past performance figures include simulated past performance to 01/08/2019. Simulated figures are based on the actual performance figures of the Portfolio Management Service research provided by IBOSS Limited. Past performance and the simulated past performance is not a reliable indicator of future performance. The Managed Portfolio Service (MPS) performance is produced using the preferred share classes, this may differ from platform to platform. The Managed Portfolio Service (MPS) is shown net of fund fees only, and does not incorporate platform costs, adviser's client fee, or DFM service charge. Data is provided by FE Analytics. Care has been taken to ensure that the information is correct, but FE neither warrants, represents, nor guarantees the contents of the information, nor does it accept any responsibility for errors, inaccuracies, omissions or any inconsistencies herein. FE data should only be given to retail clients if the IFA firm has the relevant licence with FE.



FUND DETAILS

KEY PEOPLE



Chris Metcalfe IMC Chief Investment Officer

Chris has earned a reputation for building and maintaining successful model portfolios and running a close team to ensure they maintain their professional high standards of delivering an exceptional service and well researched portfolios with a consistent good track record.



Chris Rush IMC

Investment Manager

Chris provides critique through quantitative analysis, research and one to one manager meetings, leading to specific fund recommendations. His hands on experience and technical knowledge are intrinsic components to the decision making process.



Michael Heapy IMC Senior Investment Analyst

Michael assists with the analysis of the funds and the provision of relevant data. Michael holds an IMC and the

CFA UK Certificate in ESG Investing. He has also passed the II0 exam which awards him the certificate in discretionary investment management.



Rebecca Anscombe

Head of Operations & Systems

Rebecca creates, coordinates and implements the development of internal systems and processes within the Investment Team. Having passed ROI and RO2, Rebecca has also completed IMC unit I and is now studying part 2 of the certificate.



Jack Roberts IMC

Investment Analyst Support lack's core responsibilities include portfolio performance reporting, as well as fund and competitor comparison analysis. Jack is IMC qualified.

PLATFORM AVAILABILTY



Clabrda







FundsNetwork









Parmenion







THIRD PARTY RATINGS





CONTACT INFORMATION

2 Sceptre House Hornbeam Square North Harrogate North Yorkshire HG2 8PB

IBOSS Asset Management Email: enquiries@ibossltd.co.uk

Phone: 01423 878840

Website: www.ibossam.com



IBOSS Asset Management PASSIVE MPS PORTFOLIO I February 2025

IMPORTANT INFORMATION

The underlying portfolio charge is calculated using preferred share classes—these are subject to availability and may vary slightly between platforms.

Cost caps are subject to the availability of the preferred share classes—further details are available upon request.

The value of an investment and the income from it can fall as well as rise and investors may get back less than they invested. Risk factors should be taken into account and understood including (but not limited to) currency movements, market risk, liquidity risk, concentration risk, lack of certainty risk, inflation risk, performance risk, local market risk and credit risk. This communication does not purport to be all-inclusive or contain all of the information which a proposed investor may require in order to make a decision as to whether to invest in the Portfolio. Nothing in this document constitutes a recommendation suitable or appropriate to a recipient's individual circumstances or otherwise constitutes a personal recommendation. Care has been taken to ensure that the information is correct but IBOSS Asset Management neither warrants, represents nor guarantees the contents of the information, nor does it accept any responsibility for errors, inaccuracies, omissions or any inconsistencies herein. The views expressed in this document are those of IBOSS Asset Management and do not constitute investment advice or a guarantee of future performance. Market outlooks and political landscapes are based on current economic and political conditions, which are subject to change. Past performance is not indicative of future results. Investors should form their own views and, where necessary, seek independent financial advice before making investment decisions.

This document has been issued by IBOSS Asset Management Limited which is authorised and regulated by the Financial Conduct Authority. Firm Reference Number 697866.

IBOSS Asset Management Limited is owned by Kingswood Holdings Limited, an AIM listed company incorporated in Guernsey (registered number: 42316).

Published: February 2025