

FUND DETAILS

PORTFOLIO OBJECTIVE

The objective of the Sub-fund is to provide total return over any 5-year period.

For these purposes, total return means the amount of capital and income an investor earns.

IMPORTANT INFORMATION

IBOSS Asset Management, the fund manager, is authorised by the Financial Conduct Authority and is subject to regulation by them.

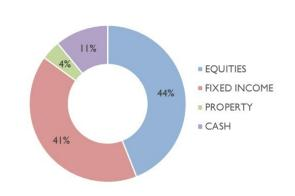
Margetts Fund Management Ltd is the Authorised Corporate Director (ACD).

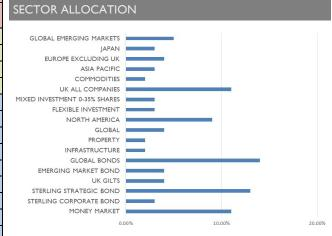
TARGET ALLOCATION

FUND ALLOCATION					
IA SECTOR	FUND	%			
MONEY MARKET	Money Market / Cash Holdings	11%			
STERLING CORPORATE BOND	Rathbone Ethical Bond	3%			
STERLING STRATEGIC BOND	L&G Strategic Bond	3%			
	BNY Mellon Inflation Linked Corporate Bond	2%			
	Artemis High Income	3%			
	Invesco Monthly Income Plus (UK)	2%			
	M&G Optimal Income	3%			
UK GILTS	Royal London UK Government Bond	4%			
GLOBAL GOV BONDS	Royal London International Government Bond	3%			
GLOBAL EM BONDS	M&G Emerging Markets Bond	2%			
	Vontobel Emerging Markets Blend (hedged)	2%			
GLOBAL BONDS	Vanguard Global Bond Index Institutional Plus Hedged	6%			
USD GOV BOND	Vanguard US Government Bond Index Institutional	5%			
MIXED INVESTMENT 0-35%	Plus	370			
SHARES	Ninety One Diversified Income	3%			
INFRASTRUCTURE	M&G Global Listed Infrastructure	1%			
	Lazard Global Listed Infrastructure Equity	1%			
PROPERTY	L&G Global Real Estate Dividend Index	1%			
	CT Global Real Estate Securities	1%			
FLEXIBLE INVESTMENT	Trojan Ethical	3%			
SPECIALIST	Ninety One Global Gold	1%			
	PM Natural Resources	1%			
UK ALL COMPANIES	Polar Capital UK Value Opportunities	1%			
	Fidelity Special Situations	2%			
	L&G UK 100 Index Trust	2%			
	Artemis UK Select	2%			
UK EQUITY INCOME	Man GLG Income	2%			
	BNY Mellon UK Income	2%			
EUROPE EXCLUDING UK	Liontrust European Dynamic	1%			
	HSBC European Index	3%			
ASIA EXCLUDING JAPAN	Fidelity Asia Pacific Opportunities	1%			
	Federated Hermes Asia ex-Japan Equity	2%			
JAPAN	M&G Japan	1%			
	CT Japan	1%			
	Shares Japan Equity Index (UK)	1%			
GLOBAL EMERGING MARKETS	Lazard Emerging Markets	1%			
	M&G Global Emerging Markets	2%			
	L&G Global Emerging Markets Index	2%			
NORTH AMERICA	L&G US Index Trust	5%			
	Federated Hermes US SMID Equity	2%			
	M&G North American Value	2%			
GLOBAL	Rathbone Global Opportunities	2%			
GLOBAL EQUITY INCOME	Aviva Inv Global Equity Income	2%			

IMPORTANT INFORMATION					
Launch Date	22 February 2016				
ISIN	GB00BD8R5G46 (R Acc)				
IBOSS Risk Level	2				
Current Holdings	44				
Passive Holdings	8 (25%)				
Minimum Investment	£100				
OCF - Capped at 1%	0.93%				
Transaction Cost	0.14%				
Benchmark	IA 20%-60% Shares				

ASSET ALLOCATION





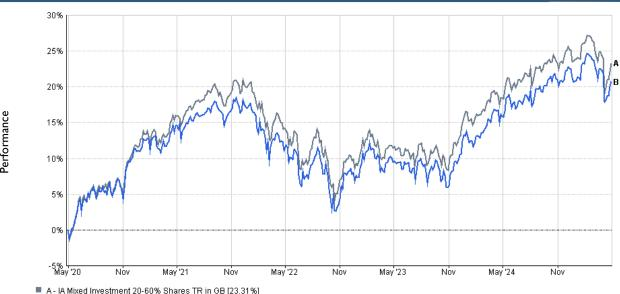




FUND PERFORMANCE (to 30/04/2025)

	Cumulative Performance (to 31/01/2024)				Discrete Calendar Year Performance						
	l Year	2 Year	3 Year	5 Year	Since Launch	2019	2020	2021	2022	2023	2024
MGTS IBOSS 2 R Acc	3.72%	10.29%	7.96%	20.75%	40.38%	10.87%	5.11%	5.20%	-8.92%	6.18%	6.07%
IA Benchmark	3.96%	10.58%	7.76%	23.31%	46.15%	11.84%	3.51%	7.20%	-9.47%	6.81%	6.07%

5 YEAR PERFORMANCE LINE CHART (30/04/2020 - 30/04/2025)



A - IA Mixed Investment 20-60% Shares TR in GB [23.31%]
B - MGTS - IBOSS 2 R Acc GBP in GB [20.75%]

5 YEAR RATIO TABLE (to 30/04/2025)

	Fund	Benchmark
Alpha a measure of the fund's over- or under- performance by comparison to its benchmark	-0.10	0.00
Beta a statistical estimate of the fund's volatility by comparison to that of its benchmark	0.92	1.00
Sharpe the higher the Sharpe Ratio the better the relationship between the fund's risk and its return	0.64	0.67
Downside Risk represents an estimate on the potential loss on any investment	5.11	5.71
Volatility how widely a range of returns varied from the fund's average return over a particular period	6.04	6.43
Max Loss represents the worst running return over the period	-5.46	-6.30
Max DD represents the worst possible return over the period	-11.47	-12.14
Downside Capture represents the manager's performance in down-markets	90.82	100.00

ADDITIONAL INFORMATION

THIRD PARTY RISK PROFILES & RATINGS





DEPOSITARY

The MGTS IBOSS OEIC sub-fund assets are held by the depositary, Bank of New York Mellon Ltd, which is one of the biggest trustee / depositary and custodians in the world. The assets held by Bank of New York Mellon Ltd are ring fenced as a separate legal entity, with the exception of some cash which is held on deposit with the Bank of New York Mellon Ltd.

MGTS IBOSS Figures are calculated on a Total Return basis with all income reinvested, assuming income is taxed at basic rates of income tax. Past performance is no guarantee of future performance.

Data is provided by FE Analytics. Care has been taken to ensure that the information is correct but FE neither warrants, represents nor guarantees the contents of the information, nor does it accept any responsibility for errors, inaccuracies, omissions or any inconsistencies herein. FE data should only be given to retail clients if the IFA firm has the relevant licence with FE.



FUND DETAILS

KEY PEOPLE



Chris Metcalfe IMC Chief Investment Officer

Chris has earned a reputation for building and maintaining successful model portfolios and running a close team to ensure they maintain their professional high standards of delivering an exceptional service and well researched portfolios with a consistent good track record.



Chris Rush IMC

Investment Manager

Chris provides critique through quantitative analysis, research and one to one manager meetings, leading to specific fund recommendations. His hands on experience and technical knowledge are intrinsic components to the decision making process.



Michael Heapy IMC Senior Investment Analyst

Michael assists with the analysis of the funds and the provision of relevant data. Michael holds an IMC and the CFA UK Certificate in ESG

Investing. He has also passed the II0 exam which awards him the certificate in discretionary investment management.



Rebecca Anscombe

Head of Operations & Systems

Rebecca creates, coordinates and implements the development of internal systems and processes within the Investment Team, Having passed R01 and R02, Rebecca has also completed IMC unit I and is now studying part 2 of the certificate.



Jack Roberts IMC

Investment Analyst Support lack's core responsibilities include portfolio performance reporting, as well as fund and competitor comparison analysis. Jack is IMC qualified.

PLATFORM AVAILABILTY







































THIRD PARTY RATINGS





CONTACT INFORMATION

IBOSS Asset Management Email: enquiries@ibossltd.co.uk 2 Sceptre House Harrogate North Yorkshire HG2 8PB

Phone: 01423 878840 Hornbeam Square North Website: www.ibossam.com



IMPORTANT INFORMATION

The value of an investment and the income from it can fall as well as rise and investors may get back less than they invested. The recommended holding period does not provide any guarantee that the objective will be achieved and investors should be aware that capital and the income distributed are at risk. Risk factors should be taken into account and understood including (but not limited to) currency movements, market risk, liquidity risk, concentration risk, lack of certainty risk, inflation risk, performance risk, local market risk and credit risk. Investors should ensure that they have read and understood the Non UCITS Retail Scheme Key Investor Information Document and Supplementary Information Document, which contain important information. A copy of these documents will be available on the website or on request from Margetts Fund Management from launch. This communication does not purport to be all-inclusive or contain all of the information which a proposed investor may require in order to make a decision as to whether to invest in the Fund. Nothing in this document constitutes a recommendation suitable or appropriate to a recipient's individual circumstances or otherwise constitutes a personal recommendation. Care has been taken to ensure that the information is correct but IBOSS Asset Management neither warrants, represents nor guarantees the contents of the information, nor does it accept any responsibility for errors, inaccuracies, omissions or any inconsistencies herein. The views expressed in this document are those of IBOSS Asset Management and do not constitute investment advice or a guarantee of future performance. Market outlooks and political landscapes are based on current economic and political conditions, which are subject to change. Past performance is not indicative of future results. Investors should form their own views and, where necessary, seek independent financial advice before making investment decisions.

This document has been issued by IBOSS Asset Management Limited which is authorised and regulated by the Financial Conduct Authority. Firm Reference Number 697866.

IBOSS Asset Management Limited is owned by Kingswood Holdings Limited, incorporated in Guernsey (registered number: 42316).

May 2025